# R&R

# RECOGNIZE & REWARD



SEPTEMBER 25, 2020





## DMI'S NEW CHAIR






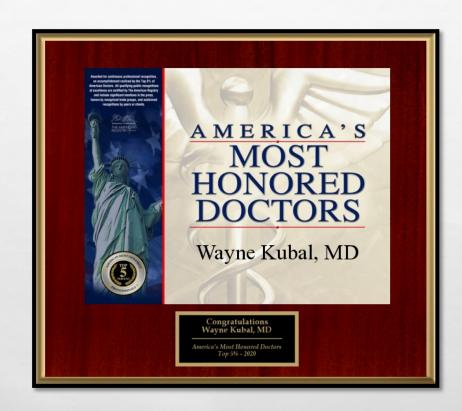
Geoffrey Rubin, MD, MBA, FACR, FAHA, FSABI, FNASCI Department Chair, Medical Imaging

**News Release** 





Wayne Kubal, MD







Wayne Kubal, MD







Phillip Kuo, MD, PhD

Dr. Kuo was elected to serve on the Society of Nuclear Medicine and Molecular Imaging-Alzheimer's Association Appropriate Use Criteria Workgroup for Brain Imaging



alzheimer's 95 association



2<sup>nd</sup> Year Resident, Abdul Khan, has been accepted to the RSNA/AUR/ARRS Introduction to Academic Radiology Program (ITAR)

ITAR will be held during the upcoming ARRS Annual Meeting April 18 - 23, 2021





Abdul Khan, MD



### ACCEPTED MANUSCRIPT

Sparse-view, short-scan, dedicated cone-beam breast computed tomography: Image quality assessment Hsin-Wu Tseng, Andrew Karellas and Srinivasan Vedantham

Accepted Manuscript online 14 September 2020 • © 2020 IOP **Publishing Ltd** 



Andy Tseng, PhD



Andrew Karellas, PhD Srini Vedantham, PhD



**IOP**science

https://iopscience.iop.org/article/10.1088/2057-1976/abb834




### ACCEPTED MANUSCRIPT

Non-Contrast MRI for Abdominal Pain in the Pediatric Emergency Department—Point: Safe and Comprehensive Assessment While Reducing Delay in Care



https://www.ajronline.org/doi/abs/10.2214/AJR.20.24392?journalCode=ajr



Unni Udayasankar, MD



Sarah Desoky, MD



#### ACCEPTED PUBLICATIONS

"MR Imaging Characteristics of Intraocular Perfluoro-n-octane," Authors: Williams, Carmody, Winegar, Christoforidis. Accepted by American Journal of Neuroradiology.

"Lymphoproliferative Disorders on the Ocular Adnexa," Authors: Carmody, Khan, Shastri, Winegar, and Mafee. Accepted for publication in Neurographics. neurographics



Ray Carmody, MD



#### ACCEPTED FOR PUBLICATION

"Experience with an ultrasound donation program in a low-income country," the recent Humanitarian Radiology Development Corps paper will be published in the inaugural issue of the Journal of Global Radiology

To date, HRD Corps has donated 26 Sequoia Ultrasound machines across Haiti since 2017 with an estimated value of \$1.3M

For more information or to get involved, see the HRD site:





Berndt Schmit, MD



#### RESIDENT RECRUITING

Next Virtual Open House: September 30, 2020 4:00 pm - 5:00 pm MST DM@UofAZRads







#### FOLLOW US ON TWITTER



Photos: Melissa Ruiz, UArizona Department of Medical Imaging





# COVID + EDUCATION

Dr. Becker demonstrates how Resident instruction continues, with safety precautions, in the Neuroradiology reading room




Photo: Melissa Ruiz, UArizona Department of Medical Imaging





#### PACS CONVERSION



- ▶ GO-Live Sept. 29<sup>th</sup> Oct. 1st
- ▶ Faculty Training Sessions

https://bannerhealth.sharepoint.com/:x:/t/BUMCT\_Fuji\_Conversion/EWHLma7qq15MtbHAkEsJ4foBQt nzTjd0K xheSRQC3Diw?e=OSbCzA

▶ Contact the PACS team (520) 694-0690



# IR FAREWELL: DR. PATEL



Photos: Melissa Ruiz, UArizona Department of Medical Imaging





# UPCOMING WORKSHOPS



- Leading With Empathy Thursday, Oct 1, 12:00-12:30 pm
- ▶ Abolition In and Out of the Classroom: Starting a Conversation Monday, Oct 12, 12:00-12:45 pm
- ▶ Building Empathy: Lessons from Design Thinking Tuesday, Oct 20, 12:00-12:45 pm



# PPE TO-GO

Forget your mask? Never fear, the Health Sciences Library vending machine has you covered!




Photo: Melissa Ruiz, UArizona Department of Medical Imaging





### APR 2020 - THANK YOU



- ▶ Thank you to everyone who participated in the APR meetings on Sept 21st & 22nd
- ▶ The external committee was very appreciative of your time and is extremely impressed with your commitment
- ▶ GO #TeamDMI!

