

# RECOGNIZE & REVARD

October 2023



the UNIVERSITY OF ARIZONA COLLEGE OF MEDICINE TUCSON Medical Imaging



Banner University Medical Center Tucson



INTERVENTIONAL RADIOLOGY

## WELCOME LUCAS STRUYCKEN, MD

- DOCTOR OF MEDICINE
   KECK SCHOOL OF MEDICINE OF USC
- GENERAL SURGERY RESIDENCY
   HARBOR UCLA MEDICAL CENTER
  - DIGNOSTIC RADIOLOGY RESIDENCY
     UNIVERSITY OF ARIZONA BANNER UNIVERSITY MEDICAL
     CENTER TUCSON
- INTERVENTIONAL RADIOLOGY INDEPENDENT RESIDENCY UNIVERSITY OF ARIZONA – BANNER UNIVERSITY MEDICAL CENTER TUCSON





## WELCOME Jamie Iverson

- We are pleased to welcome Jamie Iverson as our new Reading Room Assistant. She is the first of the six pending assistants that will, when fully staffed, provide reading room coverage during the day, evenings and on weekends.
- Jamie has a Certified Medical Assisting Degree and brings 14 years of experience as a professional assistant.
- As a part of her assignment, Jamie will facilitate communications with referring physicians and technologists. She will also help prepare cases for tumor board.
- Find Jamie in the MRI Suites space. She works Mondays through Fridays from 7 am – 3 pm.








## WELCOME BABY BOY

Congratulations to Dr. Ilaria Vittoria De Martini on her bundle of joy, **Noah Elliot Daniele Lunde** born August 7th. The family is thrilled to welcome him into the world!!



Ilaria Vittoria De Martini Neuroradiology Head & Neck Fellow



## WELCOME, NEW BABY

Congratulations to the Sabottke family on the arrival of their adorable baby boy! Ethan James Sabottke arrived healthy and strong October 12



Carl Sabottke, MD 4<sup>th</sup> Year DR Resident and Proud Father

## NEW STUDENT WORKER

- Please join us in welcoming Carmen Duran, our newest student worker.
- Carmen is a UArizona undergraduate studying pre-Law.
- A fan of dogs and cats, and most musical styles (apart from heavy metal), look for Carmen at the reception desk in HSIB 71 on Wednesdays and Fridays.







## CELEBRATING NUCLEAR MEDICINE AND MOLECULAR IMAGING WEEK

Bital Savir-Baruch, MD and Avanka Lowe, MD celebrated

#### **Nuclear Medicine and Molecular Imaging Week**

by providing pizza lunch to the teams at both BUMC-T and BUMC-N.

They are thankful for the dedication and hard work always put forward in the Department of Nuclear Medicine.



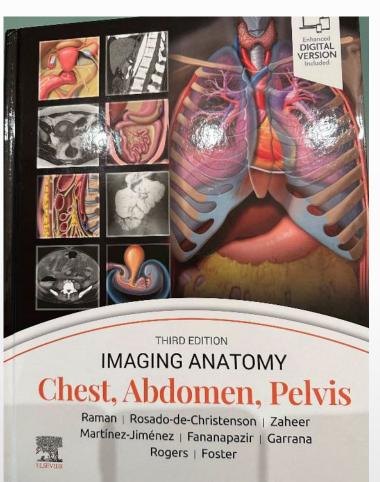






## NEW BOOK

- Imaging Anatomy: Chest, Abdomen, Pelvis 3rd Edition, SP Raman, ML Rosado-de-Christenson, A Zaheer, S Martínez-Jiménez, G Fananapazir, SH Garrana, D Rogers, BR Foster, October 9, 2023, Hardback ISBN: 9780443118005
- "…excellent point-of-care resource for practitioners at all levels of experience and training. Written by global leaders in the field, Imaging Anatomy: Chest, Abdomen, Pelvis, third edition, contains specifics about radiographic, multiplanar, high-resolution, and cross-sectional body imaging along with thousands of relevant examples to give busy clinicians quick answers to imaging anatomy questions…"





Melissa Rosado de Christenson, MD, FACR, FAAWR

## PUBLICATIONS

Prediction of Response of Hepatocellular Carcinoma to Radioembolization: Machine Learning Using Preprocedural Clinical Factors and MR Imaging Radiomics. O İnce, H Önder, M Gençtürk, H Cebeci, J Golzarian, S Young. J Vasc Interv Radiol., 2023 Feb;34(2): <u>235-243.e3</u>

- Evaluation of Inflammatory Scores in Metastatic Colorectal Cancer Patients Undergoing Transarterial Radioembolization. S Young<sup>1</sup>, R Ragulojan<sup>2</sup>, S Todatry<sup>2</sup>, D D'Souza<sup>2</sup>, J Golzarian<sup>2</sup>, S Flanagan<sup>2</sup> & T Sanghvi<sup>3</sup>. Cardiovascular and Interventional Radiology <u>v 46, 209–219</u> (2023)
- Ablation of Cervical Lymph Nodes in Patients with Thyroid Cancer: A Comparison between Cryoablation and Percutaneous Ethanol Injection. S Young<sup>1</sup>, T Chen<sup>2</sup>, J Golzarian<sup>2</sup> and T Sanghvi<sup>3</sup>. J Vasc Interv Radiol., 2023-05-01, Volume 34, Issue 5, Pages 777-781.e1
- Lung Shunt Fraction Calculations before Y-90 Transarterial Radioembolization: Comparison of accuracy and clinical significance of planar scintigraphy and SPECT/CT. S Young <sup>a</sup>, S Flanagan <sup>b</sup>, D D'Souza <sup>b</sup>, S Todatry <sup>b</sup>, R Ragulojan <sup>b</sup>, T Sanghvi <sup>c</sup>, J Golzarian<sup>b</sup> Diagn Interv Imaging. 2023 Apr;<u>104(4):185-191</u>









Shamar Young, MD





THE UNIVERSITY OF ARIZO

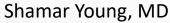
Medical Imaging

## PUBLICATIONS

Prostate Artery Operator Learning Curves, Affirmation of the Safety of Widespread Adaption. S Young<sup>1</sup>. Cardiovascular and Interventional Radiology volume 46, pages 238–239 (2023)

- Cancer Immunology: Impact of Radioembolization of Hepatocellular Carcinoma on Immune Response Modulation. P Torkian<sup>1</sup>, M Haghshomar<sup>2</sup>, K Farsad<sup>3</sup>, S Wallace<sup>1</sup>, J Golzarian<sup>1</sup>, and S Young<sup>4</sup> AJR Am J Roentgenol. 2023 Jun;220(6):863-872
- Cost Matters: A Rigorous Economic Analysis of PAE with Comparison to TURP. S Young<sup>1</sup>. Cardiovascular and Interventional Radiology volume 46, <u>Aug;46(8):1036-1037</u>
- A History and Modern Framework for Quality Improvement in Interventional Radiology. DM Caplin<sup>1</sup>, S Young<sup>2</sup>, M Krassin<sup>3</sup>, JD Dowell<sup>4</sup>, MS Makary<sup>5</sup>, ZA Metwalli<sup>6</sup>, RA Charalel<sup>7</sup>, NJ Halin<sup>8</sup>, M Kleedehn<sup>3</sup>, P B Lewis<sup>9</sup>, T J Ward<sup>10</sup>, RP Shah<sup>11</sup>. J Vasc Interv Radiol. 2023 Jul 28:S1051-0443(23)00557-2
- Pre-existing Hepatic Encephalopathy: Really a Contraindication to Elective TIPS? P Torkian<sup>1</sup>, S Wallace<sup>2</sup>, N Lim<sup>3</sup>, S Flanagan<sup>2</sup>, J Golzarian<sup>2</sup>, S J Young<sup>4</sup> Cardiovascular and Interventional Radiology (2023) Oct 5







CVR

VR

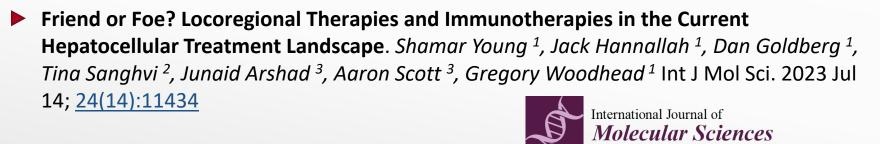
JVIR

CVIR




## PUBLICATIONS

Role of the Interventional Radiologist in the Treatment of Desmoid Tumors. Daniel Goldberg<sup>1</sup>, Gregory Woodhead<sup>1</sup>, Jack Hannallah<sup>1</sup>, Shamar Young<sup>1</sup>. Life (Basel). 2023 Feb 26;13(3):645



Measurement of the Tumor to Normal Ratio for Radioembolization of Hepatocellular Carcinoma: A Prospective Study Comparing 2-D Perfusion Angiography, 99mTc-MAA, and 90Y SPECT/CT. Christopher P Brunson <sup>1</sup>, Hugh J McGregor <sup>2</sup>, Charles T Hennemeyer<sup>3</sup>, Mikin V Patel <sup>4</sup>, Gregory J Woodhead <sup>5</sup>, Shamar J Young <sup>6</sup>. J Vasc Interv Radiol. 2023 Sep 30: S1051-0443(23)00718-2







Dan Goldberg, MD, Jack Hannallah, MD, Charles Hennemeyer, MD, Greg Woodhead, MD, and Shamar Young, MD







## PRESENTATION

Breast Imaging Division Chief **Alan Chiang**, was invited to speak at the University of Arizona Cancer Center Breast Cancer Awareness <u>event</u> held on October 5.

Dr. Chiang shared information pertaining to breast cancer screening with mammography and MRI.







Alan Chiang, MD, PhD







THE UNIVERSITY OF ARIZONA COLLEGE OF MEDICINE TUCSON Medical Imaging

## SPECIAL SATURDAY MAMMOGRAMS

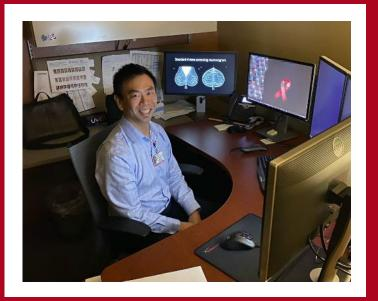
Celebrating Breast Cancer Awareness Month in October, the Imaging team at Banner – University Medicine offered Saturday appointments for mammograms on the following Saturdays: October 7, 21 and 28.

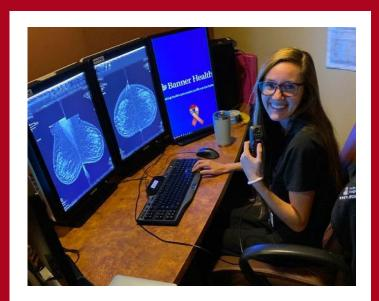
The team helped to amplify the message that having regular mammograms can help find breast cancer at an early stage, when treatment is most likely to be successful.



















## PRESENTATION

Medical Imaging Professor **Melissa Rosado de Christenson**, represented the Division of Cardiothoracic Imaging at an international meeting in Barcelona. She participated as a featured speaker in the premier course titled *State of The Art in Chest Imaging*.





Melissa Rosado de Christenson, MD, FACR, FAAWR





R&R October 2023

## PRESENTATION

#### An Intriguing Relationsip: Subspecialty-Based wRVU/procedure and Annual wRVU Production

Geoff Rubin Dan Crawley University of Arizona Banner University Medical Group - Tucson



SCARD 2023 Fall Meeting | October 19-20 | Santa Ana Pueblo, NM



Geoffrey Rubin, MD, MBA, FACR Department Chair and Professor Medical Imaging



Dan Crawley, MBA, RT, R, CT Senior Director Medical Imaging





## ANNUAL MEETING: IUS



Professor **Russell Witte**, participated in the International Ultrasonics Symposium, which was held in in Montreal, September 3-8, 2023

Dr. Witte is pictured at a round-table discussion with world-renowned pioneers in ultrasound imaging and engineering.







## ANNUAL MEETING: IUS

- Dr. Witte's Graduate Student Chris Salinas (PhD, Opt Sci) was awarded the Visualsonics Travel Grant to present at the IEEE IUS Meeting in Montreal (2023) "Shortwave Photoacoustic Imaging with Heavy Water Coupling: Application to Skin Cancer and Wound Healing"
- Dr. Witte's Graduate Student Margaret Allard (PhD, Opt Sci) was Honorable Mention for Best Student Poster at IEEE IUS Meeting in Montreal (2023). "Validating US Targeting Accuracy using MRI-based Neuronavigation with Transcranial Acoustoelectric Brain Imaging"
- Teo Trujillo (Research Scientist, MI) awarded a travel grant to present at the 2023 IEEE IUS Meeting in Montreal (2023) "In Vivo Transcranial Acoustoelectric Imaging of Deep Brain Stimulation Currents in Acute Swine Model"









Russell Witte, PhD





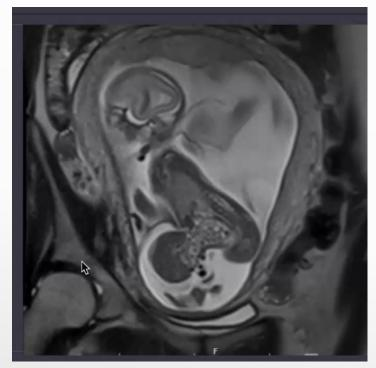


THE UNIVERSITY OF ARIZONA COLLEGE OF MEDICINE TUCSON Medical Imaging



## INNQVATION STORIES: Pediatric Imaging

- The new B-UMCT fetal surgery center resulted in the need for a Fetal Imaging Program
- The Division of Pediatric Imaging has grown to extend their service and enhance value with the hospital
- Brian Lightwine, DO, was recruited to lead the program
- Dr. Lightwine
  - Oversees and interprets all fetal imaging studies
  - Holds regular meetings with Fetal Surgery
  - Meets with families who have a Fetal MRI
- The collaboration is already resulting in a happy referral base as further growth and development of the fetal imaging program is anticipated
- Recent KOLD 13 News feature "Critical fetal care center brought to Tucson, first of its kind in the Southwest"









## OCTOBER

**ALEXANDER TOWBIN, MD** 

Cincinnati Children's

## **GRAND ROUNDS**

#### Evaluating and Selecting Technology

#### presented October 18, 2023



\*view w UA NetID



COLLEGE OF MEDICINE TUCSON Medical Imaging

ا 🛸

Tucson



University Medical Center



THE UNIVERSITY OF ARIZONA COLLEGE OF MEDICINE TUCSON Medical Imaging



## RESEARCH COLLOQUIUM

Collaboration with Wyant College of Optical Sciences

### Join us to Meet Kevin Harkins, PhD



#### Faculty Candidate Colloquium

Monday, October 16
COM-T, Room 2117
3 pm - 4 pm

Research Assistant Professor, Department of Radiology and Radiological Sciences Department of Biomedical Engineering









## FANTASTIC FEEDBACK

Vice Chair of Education, Dorothy Gilbertson, MD, shared positive feedback she received from an attending physician in the Department of Medicine.

2nd Year Diagnostic Radiology Resident **Sami Ahmed** was complimented for his continuous preparedness and thorough review of the images he is assigned to assess.

The attending physician mentions that Dr. Ahmed is a joy to work with.





Sami Ahmed, DO







The 1<sup>st</sup> Annual MI Chili Cookoff was held October 17




Congratulations to winner Hannah Barney (wife of Nicholas Barney – RI). Her Chili Blanco took first prize. Faculty, Residents and Staff enjoyed sampling the five entries and a variety of corn bread recipes.

## ALUMNI NEWS

Former Diagnostic Radiology Resident **Shahad Al Bayati** (Class of 2021) was married on February 11, 2022.

Congratulations to the newlyweds Mr. and Mrs. Shahad and Mohammed Qaisi



## ALUMNI NEWS

Former Diagnostic Radiology Residents Laura Steinmeyer and Matthew Neill (graduating class of 2021) were married on September 9, 2023.

Congratulations to the Newlyweds!



Faculty Offices Redesign Project Update: Photos as of 10/20/23

FLEXEATE

KC

TYP

ACS











May the Force Be with You FOR OF MEDICINE TUCSON

scal Imaging

HALLOWEEN POTLUCK

A