

# RECOGNIZE & REWARD

**MAY 2022** 









Olivia Wei Lee



#### FAREWELL


Jennifer Becker, MD

Thank you for nearly
10 years of service to the
Neuroradiology Division
and the
Department of Medical
Imaging





THANK YOU, DR. BECKER









#### CLINICAL EXCELLENCE AWARD

#### **Congratulations**

Dr. Sarah Desoky
has been awarded the COM-T
Clinical Award for Excellence based
on her accomplishments,
contributions and impact





### Research Day 2022

#### FIRST PRIZE

Congratulations to IR
Resident David Mcniel, MD,
PhD, for taking First Place in
the Biomedical Shark Tank
Pitch Competition

College of Medicine

David McNiel

Interventional Radiology

ark Tank Contestant



#### CONGRATULATIONS

Neuroradiology Fellow, Kanika Gupta, MD, was presented the Certificate of Merit for her Presentation during ASNR 2022

Co-authors include Dr. J Becker, Dr. T Chandra and Dr. U Udayasankar

















#### LEARNING TO LEAD

Congratulations to Dr. Greg Woodhead and Dr. Kavitha Yaddanapudi for being selected to participate in Learning to Lead 2022-23

THE UNIVERSITY OF ARIZONA

College of Medicine
Tucson





#### JOINT APPOINTMENT

Congratulations to

Hina Arif-Tiwari, MD, who has received a joint appointment as Professor in the Department of Medicine



#### **APPOINTMENTS**

Congratulations to Dr. Greg Woodhead

- ► Appointed to ACR: Clinical Professional Improvement Committee
- ► Appointed to SIR: Performance Improvement Committee
- ► Selected for UArizona 4IR program











BME PhD and Optical Sciences
Masters student
Kimberly Doty (pictured center)
was selected as an
ARCS Foundation Scholar



Kimberly works with Lars Furenlid, PhD (pictured left) and Phil Kuo, MD, PhD

Kimberly Doty, PhD Candidate

#### **CONGRATULATIONS AND OUTREACH**



Banner University Medicine

Presentation Emergency Radiology – Cervical Spine Case Review

2022: ACR Course



Wayne Kubal, MD

#### **NEWS FEATURE**



DMI Chair **Dr. Geoffrey Rubin** was featured during the Rush Hour segment of News Nation

Dr. Rubin discussed ways in which the team is working to ensure continued excellence in patient care during this period of reduced contrast availability

Medical Imaging

#### CLINICAL EXCELLENCE



Because of your skills...she is now home and recovering well...

...(we) express our appreciation to you and your entire team for your marvelous efforts in saving her life.

Dear On Pate -22 in saving her life. We also
you recently a precedure appreciate your accepting and
no a patent - Ale respecting her wish as one of
providure was high risk as
nearly live. We would took him
to thank you for your willingues to go ahead and perform
it on her. Because of your one
the kierney were cut off and
the kierney stopped. She in now
how and rectoring well, and
her blood coxtinue to rice.

again we would like to
exphase are appreciation to

#### RSNA NEWS

#### FEATURED RESEARCH

**Iodinated Contrast Shortage Challenges** Radiologists

Radiologists work to identify options for patients until

shortage ebbs in summer









Two of **Dr. Geoffrey Rubin's** recent collaborative publications were highlighted in RSNA News



AI Uses Body CT to Classify Multiple **Diseases in Different Organ Systems** 



Algorithm could relieve radiologists of searching for disease in areas of low suspicion



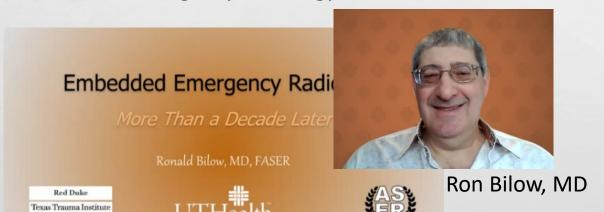


Medical Imaging

#### **GRAND ROUNDS**

May 4<sup>th</sup>

**Embedded Emergency Radiology** 



May 18<sup>th</sup>

**Health Equity Grand Rounds** 



#### PRESENTATION

**Dr. Hina Arif** presented during the 2022 Joint Annual Meeting of ISMRM-ESMRMB & ISMRT

Dr. Arif traveled to London to present a full day Body MRI
Tutorial: "Protocols and reporting for cancer staging: MRI of Rectal Cancer"





2022 Joint
Annual Meeting
ISMRM-ESMRMB
& ISMRT



#### PRESENTATION

Phil Kuo, MD, PhD participated in ARRS 2022

Dr. Kuo kicked off a wellness segment by leading multiple Tai Chi sessions. The 7:00 am classes were specifically geared toward relaxation and preparation for the day



Phillip Kuo, MD, PhD, FACR



#### **PRESENTATION**



Chris Brunson presented
"Prospective Comparison
of the T:N Ratio as
Calculated by 2-D
Perfusion Angiography
and 99m Tc-MAA
SPECT/CT" at GEST 2022



**Christopher Brunson, MD** 




#### TAKING THE LEAD PODCAST





**Geoffrey Rubin**, MD, MBA, FACR Chair and Professor, Medical Imaging





#### RESEARCH DAY

HI-RES 3D IMAGING (Medical Imaging)

hosts: Andrew Karellas, PhD and
Lars Furenlid, PhD

presenters: Maria Altbach, PhD,

Christopher Brunson, MD, Kelsea Cronin,
PhD Candidate, Kimberly Doty, PhD

Candidate, Zhiyang Fu, PhD,

Micaehla May, PhD Candidate

CLINICAL RESEARCH SHOWCASE

presenters: Joshua Lee, MD, Banner Health
and Andy Tseng, PhD, Medical Imaging








## COMT RESEARCH DAY 2022










## COMT RESEARCH DAY 2022












#### COMT RESEARCH DAY 2022 VOLUNTEERING

#### RESIDENT RESEARCH DAY









Dorothy Gilbertson, MD, Janet Black and Melissa Ruiz







#### WIR EVENT





#### **COMING UP**

- June 9th
- ▶ 12 Noon 1 pm
- ▶ COM, Room 2117

