R&R

RECOGNIZE & REWARD



Announcements? contact

<u>Jennifer Fischahs</u>

MAY 26, 2021





CONGRATULATIONS



Hina Arif-Tiwari, MD

College of Medicine-Tucson Faculty Mentoring Award Recipient 2021






Dr. Arif is pictured far left in the Abdominal Reading Room



RESEARCH

- Congratulations to DMI Professors
 Lars Furenlid, PhD, and Phillip Kuo, MD, PhD, Op
 Sci Professor Matthew Kupinski, PhD and their
 University of Massachusetts colleague, Professor
 Michael King, PhD for their recent collaborative
 grant award from the NIH
- The award is a supplement to their grant entitled, <u>AdaptiSPECT-C: a Next-Generation</u> <u>Adaptive Brain-Imaging SPECT System for Drug</u> <u>Discovery and Clinical Imaging</u> and supports additional functionality related to Alzheimer's disease







DISSERTATION DEFENSE

Congratulations to BME student **Alex Alvarez**, who presented his PhD Defense entitled, "In Vivo Acoustoelectric Imaging of Cardiac Currents in a Swine Model"

Alex works closely with Medical Imaging Professors Terry Matsunaga, PhD and Russell Witte, PhD





NEW ADDITION

- CONGRATULATIONS TO NEW PARENTS

 LAVANYA UMAPATHY AND MAHESH

 KEERTHIVASAN WHO GAVE BIRTH TO A HEALTHY

 BABY GIRL, RIA, THIS MONTH
- LAVANYA AND MAHESH HAVE BEEN INVOLVED IN RESEARCH COLLABORATIONS WITH THE DEPARTMENT OF MEDICAL IMAGING AND NEW MOM LAVANYA CURRENTLY WORKS WITH DR. MARIA ALTBACH



CONGRATULATIONS



Sarah Desoky, MD

Dr. Desoky has been selected to serve as the Society of Pediatric Radiology Thoracic Committee Chair.

She also serves as Course Director for the first ever **SPR Thoracic Imaging Course,** available live online August 18-20, 2021



Join Us!

SPR 2021 Thoracic Imaging Course

LIVE ONLINE | AUGUST 18-20, 2021

Registration for the Course is now available on the SPR webpage with deeply discounted registration fees!







THE WINNERS ARE*...

Special thanks and congratulations to all participants, especially



- Carl Sabottke, David McNiel, Lucas Struycken,
 Abdul Khan and Michael Larson
- Dr. Paul Capp whose contributions have supported Research Day for 7 years and counting


*Prizes will be announced during Residency Graduation on June 11th



CLINICAL UPDATES

Congratulations go out to 4th Year Resident **Daniel Goldberg**, 2nd year Resident **Yuzhou Liu** and **Dr**. **Shankar** for their dedication and contributions to the Contrast Reaction Coverage Protocol

The team is now piloting a new North Campusspecific protocol. Faculty is encouraged to provide feedback





GRAND ROUNDS



Victoria Murrain, DO

Thank you to COM-T
Vice Dean, Office of
Diversity Equity and
Inclusion Victoria
Murrain, DO, for her
insightful presentation on
Implicit Bias & Interviews.
See the May 19th grand
rounds here.





BUMC-T

CONGRATULATIONS TO THE <u>INTERVENTIONAL RADIOLOGY</u>
 TEAM FOR BEING RECOGNIZED IN THE RECENT BUMC-T JOINT
 COMMISSION REPORT. FOLLOWING THE TRIENNIAL SURVEY, THE
 POSITIVE FEEDBACK INCLUDED

"KUDOS TO IR FOR AMAZING
TIMEOUTS!"





ACCEPTED PUBLICATION



After COVID sidetracked the project, a research team in the Medical Imaging department finally had their work accepted "Using FDA-approved drugs as off-label fluorescent dyes for optical biopsies: from in silico design to ex vivo proof-of-concept" in Methods and Applications in Fluorescence

Congratulations to Drs. Barton, Hennemeyer, Woodhead, Rouse, Gmitro, Utzinger (Biomedical engineering), and Larson!



PRESENTATIONS

- "PET in Dementia," Keynote presentation at the 51st Annual Scientific Meeting of the Australian and New Zealand Society of Nuclear Medicine ANZSNM
- "Molecular Imaging of Dementia," Grand Rounds for Department of Radiology George Washington University GW



Phil Kuo, MD, PhD



PUBLICATION

ACR Appropriateness Criteria® Seizures-Child

JACR Joseph Grand & Nation of Chair Particles College of Read Charge

That Shares & Particle & Chair Particles Windows Chair States of S

May 2021



Unni Udayasankar, MD



PUBLICATIONS

 Structural changes in thalamic nuclei across prodromal and clinical Alzheimer's disease

Adam S Bernstein-a, Steven Z. Rapcsak-b, Michael Hornberger-c, Manojkumar Saranathan-a, the Alzheimer's Disease Neuroimaging Initiative* | Journal of Alzheimer's Disease | In Press

 Fast automatic segmentation of thalamic nuclei from MP2RAGE acquisition at 7 Tesla

MAGNETIC RESONANCE IN MEDICINE





| May 2021



Manoj Saranathan, PhD




PUBLICATIONS

 Abstract No. 34 Planar scintigraphy overestimates hepatopulmonary shunt fractions compared with quantitative SPECT/CT



May 2021





(top row) Lucas Struycken, MD, Hugh McGregor MD, Phillip Kuo, MD, PhD, (bottom row) Charles Hennemeyer, MD and Gregory Woodhead, MD, PhD



TAKING THE LEAD PODCAST



Episode 35 features **Amy K. Patel**, MD, discussing her passion for women's health and her aim to close the gap of breast care disparities.



Geoffrey Rubin, MD, MBA, FACR Chair and Professor, Medical Imaging



@geoffrubin

