



Banner University Medical Center





WELCOME ARTYOM ABRAMYAN, DO

- ▶ DOCTOR OF OSTEOPATHIC MEDICINE A.T. STILL UNIVERSITY, MESA, AZ
- ► GENERAL SURGERY RESIDENCY

 GRAND STRAND MEDICAL CENTER, MYRTLE BEACH, SC
- ▶ DIGNOSTIC RADIOLOGY RESIDENCY
 UNIVERSITY OF ARIZONA BANNER UNIVERSITY MEDICAL
 CENTER TUCSON
- ► INTERVENTIONAL RADIOLOGY FELLOWSHIP

 UNIVERSITY OF ARIZONA BANNER UNIVERSITY MEDICAL

 CENTER TUCSON





WELCOME HARISH GUDI, MD

- ► GUNTUR MEDICAL COLLEGE, ANDHRA, PRADESH
- ► RADIOLOGY RESIDENCY

 KASTURBA MEDICAL COLLEGE, MANGALORE |

 MANIPAL UNIVERSITY
- CARDIOTHORACIC IMAGING, NUCLEAR
 RADIOLOGY, ABDOMINAL RADIOLOGY and
 NEURORADIOLOGY FELLOWSHIPS
 UNIVERSITY OF ARIZONA BANNER UNIVERSITY
 MEDICAL CENTER TUCSON



MUSCULOSKELETAL IMAGING

- ► Tyson Chadaz has accepted the role of Interim Division Chief of Musculoskeletal Imaging
- ▶ Dr. Chadaz also serves as Associate Program Director for the Diagnostic Radiology Residency Program and leads the department's Resident Wellness group, after establishing the program in 2021.




Tyson Chadaz, MD





NEW RESEARCH AWARD

- Congratulations to Russell Witte, one of seven
 UArizona Researchers to receive a Translational
 Seed Grand from the Flinn Foundation
- ► Title: Transcranial Acoustoelectric Imaging of Deep Brain Stimulation Currents; PI Russ Witte, PhD, Co-PI Paul Larson, MD
- ► The \$100K award will advance Dr. Witte's research using transcranial acoustic electric imaging to map stimulation currents deep in the brain




Russell Witte, PhD

WELCOME

New Residents 2023-2024

Nicholas Barney, MD University of Arizona College



DR Resident

DR Resident



Gabriella Mamo, DO Philadelphia College of Osteopathic Medicine

DR Resident



James Dolan, DO Rocky Vista University College of Osteopathic Medicine

DR Resident



Cheyenne Moffett, MD University of Arizona College of Medicine-Tucson

DR Resident



Martin Dufwenberg, MD/MPH University of Arizona College of Medicine-Tucson

DR Resident



Salikh Murtazaliev, MD Lékarská Fakulta, Univerzity Karlovy

DR Resident



Jad El Bulbul, MD American University of Beirut Faculty of Medicine

DR Resident



Andrew Nguyen, DO Lake Erie College of Osteopathic Medicine

DR Resident



John Lee, MD University of Arizona College of Medicine-Tucson

IR Resident



Sarah Placek, DO Idaho College of Osteopathic Medicine

WELCOME


New Fellows 2023-2024

ΙE



Fatima Al-Khafaji, MBChB University of Baghdad College of Medicine, Iraq

Abdominal



Danh Truong, MD Howard University College of Medicine

Body MRI



Erol Bozdogan, MD Dokuz Eylül Universitesi Tip Fakültesi, Turkey

Breast



Jennifer Kramer, MD University of Arizona College of Medicine - Tucson

Cardiothoracic



Kanika Gupta, MBBS, MD M.P. Shah Medical College, India

Neuro-Head & Neck



Ilaria Vittoria De Martini, MD Universität Zürich Medizinische Fakultät, Switzerland

Neuro



Karthik Rayasam, MBBS Osmania Medical College, India

Neuro



Bekir Sanal, MD Dokuz Eylül Universitesi Tip Fakültesi, Turkey

Nuclear



Shaymaa Mohammed, MBChB University of Baghdad College of Medicine, Iraq

IR-Independent



Starting 8/1/23

Abdelrahman Abdalla, MBBCh University of Cairo Faculty of Medicine, Egypt

DIVERSITY CHAMPION



Rami Sulaiman, MD

Rami Sulaiman has accepted the role of Diversity Champion for Medical Imaging and will provide leadership for the Diversity, Equity and Inclusion Committee



DEI Core Committee

TEACHING AWARD

- Congratulations to VA Faculty Member, Shahin Amanat, MD, 2022-2023 Medical Imaging Teaching Award recipient
- Dr. Amanat, specializing in Musculoskeletal Radiology, was recognized for his outstanding contributions to Resident Education
- Photo taken outside of the Southern Arizona Veterans Affairs Health Center in Tucson, provided by Laura Lee, MD



3rd Year Diagnostic Resident Audrey Nisbet is pictured next to Dr. Amanat

WIMS Leadership Featured



Hina Arif-Tiwari, MD, FSAR, Assistant Dean, Women in Medicine and Science (WIMS) Program, College of Medicine - Tucson

This month, WIMS launched the yearlong Spurring Success for Women in Medicine and Science (<u>SSWIMS</u>) Fellowship, which will allow early- and mid-career faculty to develop their leadership skills.


SSWIMS will provide role models, coaching, mentorship and networking opportunities that will accelerate participants' journeys to academic leadership.

Read more about the <u>SSWMS Fellowship launch</u>.



Doctoral Oral Examination

- Congratulations to College of Optical Sciences Doctoral Student, Eric Reichel, for successfully defending his dissertation, "Imaging Sound and Light: a Novel System for the Assessment of Suspicious Skin Lesions"
- Eric's mentor is Medical Imaging Professor Russell Witte, PhD



Master's Thesis Defense

- Congratulations to Biomedical Engineering Research Graduate Student, Rachawadee Trinate, for her successful Master's Thesis Defense
- Her thesis topic is, "Quantitative Evaluation of Image Quality for Dedicated Cone-Beam Breast Computerized Tomography"
- Rachawadee's mentor is Medical Imaging Professor Srinivasan Vedantham, PhD, DABR, FAAPM



Rachawadee Trinate and Dr. Srini Vedantham

CONGRATULATIONS

DR Resident

Dallin Christensen, one of five graduates of the

COM-T Office of Diversity,

Equity and Inclusion

Spanish Language — Health

Care Disparities

Distinction Track for 2023.



Dallin Christensen, DO







GME RESIDENT FORUM REPRESENTATIVE

Third year Diagnostic Radiology Resident, **Stephen Davidson,** has been appointed as
the 2023-2024 GME Resident Forum Program
Representative for Medical Imaging.

The forum works to improve GME representation across all COM-T specialties.



Stephen Davidson, MD



SIR FOUNDATION IR Summer Mentorship Program

Sean Lee, pictured right in the IR Reading Room, is currently participating in the Society of Interventional Radiology (SIR)-sponsored Summer Medical Student Internship Program at the University of Arizona. A student at Touro College of Osteopathic Medicine, New York, Sean will work with the Interventional Radiology team from July 5 – August 11.





Sean Lee, IR Mentor Program Participant 2023-2024





IR Oncology Summer Internship



Com-T Medical Students

Christian Henry and Gustavo

Miranda (left) are working

with the Interventional

Radiology team

July 10 – August 18 as a part

of the Cancer Research

Training & Education (CRTEC)

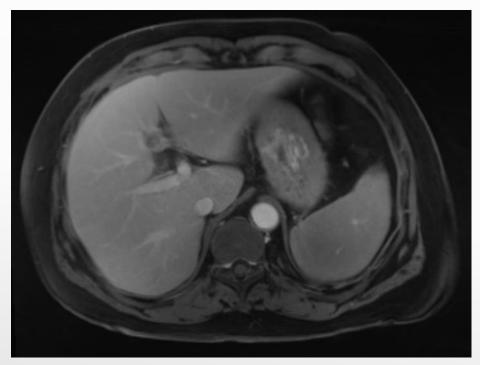
Oncology Summer Internship



INNQVATION STORIES:

INNOVATION STORIES is new feature highlighting the ways MI divisions synthesize novel techniques and applications to improve the value of their service

- ➤ Constantly striving to enhance routine abdominal MRI exams (which make up more than 90% of all MR imaging), the **Abdominal Imaging Division** utilizes a *Plug-and-Play* interactive strategy
- ► For patients unable to hold their breath or follow instructions, a short breath-hold, or free breathing MRI of the abdomen can be offered
- Abdominal Imaging continues to lead in the area of innovation and cutting-edge techniques, providing the best images to improve patient care



62 yr. old male with multifocal HCC status post ablation – radial venous phase – 90 seconds



PUBLICATION

Acoustoelectric Time-Reversal for Ultrasound Phase-Aberration Correction

Chet Preston, Alexander M Alvarez, Margaret Allard, Andres Barragan, Russell S Witte

IEEE Transactions on Ultrasonics, Ferroelectrics, and Frequency Control2023 Jul 5; Online ahead of print.

DOI: 10.1109/TUFFC.2023.3292595






Russell Witte, PhD

CONFERENCE PRESENTATIONS

- Zhiyang Fu, Hsin Wu Tseng and Srinivasan Vedantham. An attenuation field network for cone-beam breast CT with a laterally-shifted detector in short scan. 17th International Meeting on Fully 3D Image Reconstruction in Radiology and Nuclear Medicine (Fully 3D meeting), Stony Brook, NY, July 16-21, 2023.
- Srinivasan Vedantham, Hsin Wu Tseng, Zhiyang Fu, and Sherry H.H. Chow. Reproducibility of volumetric fibroglandular fraction in dedicated cone-beam breast CT. 10th International Breast Density & Cancer Risk Assessment Workshop, Kailua-Kona, HI, June 7-9, 2023.
- Srinivasan Vedantham, Hsin Wu Tseng, Sara M. Centuori, Pavani Chalasani, Jing-Tzyh Alan Chiang, David O. Garcia, Denise Roe, and Sherry H.H. Chow. Feasibility of quantitative breast density measurements in obese women with dedicated cone-beam breast CT. 10th International Breast Density & Cancer Risk Assessment Workshop, Kailua-Kona, HI, June 7-9, 2023.









Zhiyang Fu, PhD



EPICS Internship Program

Recently, the Autism Society of Southern Arizona recognized the creators of a new internship program. Research Faculty member Terry Matsunaga, collaborated on the creation of EPICS with Autism (Engineering Professional Internships for College Students with Autism), and the first two EPICs students began internships this summer – one at Raytheon and one at Texas Instruments.

Read the full feature, <u>Autism Society Recognized New</u> Internship Program



From left: Terry Matsunaga, David Hahn and Wendy Parent-Johnson, executive director of the University of Arizona Sonoran Center for Excellence in Disabilities

NEW STAFF MEMBER



Nathan Medsker

Nathan Medsker joined Medical Imaging as a new **Program Coordinator**. His Bachelor of Science Degree in Informatics is from Indiana University—Purdue University Indianapolis.

After spending a year working for the state of Indiana in IT, he and his girlfriend relocated to Arizona from Indianapolis. Outside of work, Nathan enjoys board games and hiking.

Find Nathan in the Faculty Offices, room 1381A and contact him directly at

nathanmedsker@arizona.edu or (520) 621-7241



COM-T Lura Hanekamp Dedicated Staff Award of Excellence

The 2023 Lura Hanekamp Dedicated Staff Award of Excellence nominees were celebrated during a reception at the HSIB on June 22.

Congratulations to Maria Telles, PhD, and Jennifer Fischahs who were nominated representing the Department of Medical Imaging




NEW RESIDENT EVENT:

Lunch included introductions with "2 Truths and a Lie" icebreaker game, and plenty of laughs



TAKING THE LEAD PODCAST





Geoffrey Rubin, MD, MBA, FACR Chair and Professor, Medical Imaging















POSTSCRIPTUM



Medical Imaging staff were photographed during the 2023 COM-T Lura Hanekamp Dedicated Staff of Excellence Reception



Residency Program Sr. Manager, Janet Black, recently noticed her kitten **George** expressing an interest in becoming an official UArizona Wildcat; He has since volunteered to be Residency Program mascot