

RECOGNIZE & REWARD

April 2023







CONGRATULATIONS



Dr. Geoffrey Rubin joined the Executive Committee and was appointed

Treasurer of the AUR





Geoffrey Rubin, MD, MBA, FACR




TOP DOCTORS 2023

Congratulations to the
Medical Imaging
Castle Connolly Top Doctors
named for
Banner – University Medical
Center Tucson

- Dorothy Gilbertson-Dahdal, MD
- Geoffrey Rubin, MD, MBA, FACR
- ► Charles Hennemeyer, MD















NAFLD GRANT COLLABORATION MEETING

Maria Altbach, PhD, hosted a group research meeting March 29 - 30. Members from UArizona, Siemens and UCLA met in Tucson, kicking off their collaboration, and commencing work centered around the Nonalcoholic fatty liver disease NIH Grant.

Aside from MR Research scanner work, visitors were able to experience a small taste of the Old Pueblo. Above, the team is pictured concluding the meeting via dinner at El Charro and a Sabino Canyon hike.

CLINICAL RESEARCH RAMPING UP

The **Interventional Radiology** team has multiple Grants currently in process for activation. Work in conjunction with these clinical trials will begin soon.

Recently activated was a clinical trial initiated by **Greg Woodhead** (designated PI). He and the IR team were selected to work on a Phase II study involving patients with Unresectable Hepatocellular Carcinoma (HCC).



Greg Woodhead, MD, PhD





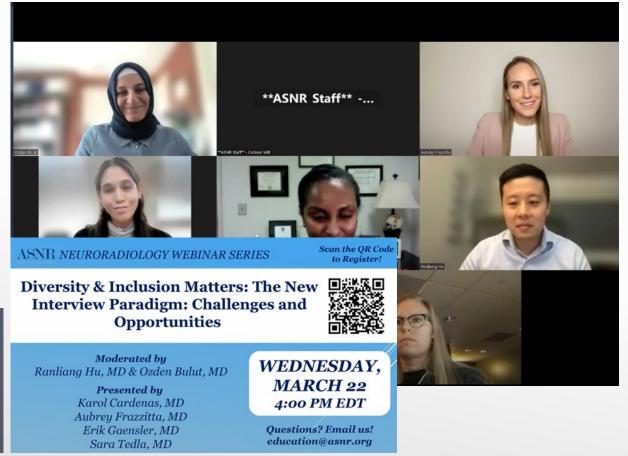
ASNR Webinar



Aubrey Frazzitta, MD

Ath year Resident
Aubrey Frazzitta, was
invited to present an
ASNR Webinar titled
Diversity & Inclusion
Matters: The New
Interview Paradigm:
Challenges and
Opportunities







NEW STAFF

- Mary Stuart has graciously offered to volunteer her time with the Administrative Office on a part-time basis. She is a former member of the Department of (Radiology) circa 2000 - 2005.
- ➤ Suzanne Gould works directly with Dan
 Crawley and Jane Pruitt having joined MI from
 Catalina Foothills School District #16
- ► Ina Rios joined MI on April 17 and works with the Residency Program. She was previously with office of Graduate Medical Education.





DIVISION HIGHLIGHTS EMERGENCY RADIOLOGY

Division Highlights Emergency Radiology

Team

Emergency Radiology is divided into three roles: Neuroradiology, General Radiology and Overnight Coverage

Faculty

NEURO ER (1:00 pm - 10:00 pm)

- Chris Ardary, MD
- Devdutta Warhadpande, MD

GENERAL ER (2:00 pm – 11:00 pm)

- Charles Hennemeyer, MD
- Mihai lancu, MD

OVERNIGHT ER (Schedule TBA)

 Artyom Abramyan, MD (July 1, 2023)

Objective

- Support is provided specifically for the Emergency Room patients and physicians in all areas of Diagnostic Radiology
- Faculty provide a time-based backup when overflow occurs and on hand support for diagnosis
- Turnaround times are expedited to improve clinical decision making

Benefits

- Emergency Radiology Service contributes to improved patient care and support for Medical Student education
- Improved integration with a subspecialty-based trend
- Operational efficiencies continue to improve

DR AND IR RESIDENCY PROGRAMS 2023















RESIDENT RESEARCH DAY

APRIL 4, 2023

Find the recorded submittals on the UArizona Medical Imaging YouTube channel























RESIDENT RESEARCH DAY 2023

APRIL 4, 11:30 - 1 pm HSIB Forum



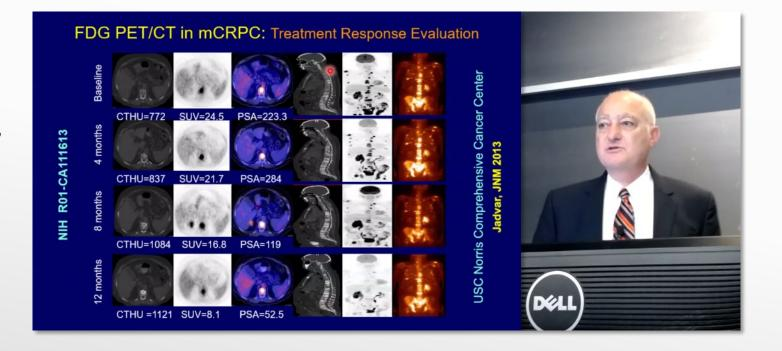
GRAND ROUNDS



APRIL 26, 2023
IN PERSON EVENT

► Hossein Jadvar, MD, PhD, MPH, MBA, FACNM, FSNMMI, Professor of Radiology, Urology & Biomedical Engineering, University of Southern California presented *Prostate Cancer Theranostics: A Journey from Actinium to Zirconium*

► View the presentation <u>here</u>



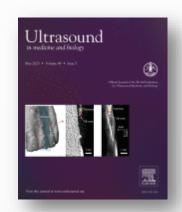


RESEARCH DIVISION

Publications and Contributions

► Thermal and Acoustic Stabilization Of Volatile Phase-Change Contrast Agents Via Layer-By-Layer Assembly Ultrasound in Medicine & Biology

Pedro Enrique Alcaraz, Skylar J. Davidson, Evan Shreeve, Rainee Meuschke, Marek Romanowski, **Russell S. Witte**, Thomas R. Porter, **Terry O. Matsunaga**



Transcranial acoustoelectric imaging: Towards noninvasive mapping of current densities in the human brain Journal of the Acoustical Society of America

Russell S. Witte; Margaret Allard; Teodoro Trujillo; Alex Alvarez; Chet Preston; Jinbum Kang; Matthew O'Donnell



▶ **Dr. Phillip Kuo** named American Roentgen Ray Society Instructional Course Section Chair for Nuclear Medicine





Phillip Kuo, MD, PhD, FACR

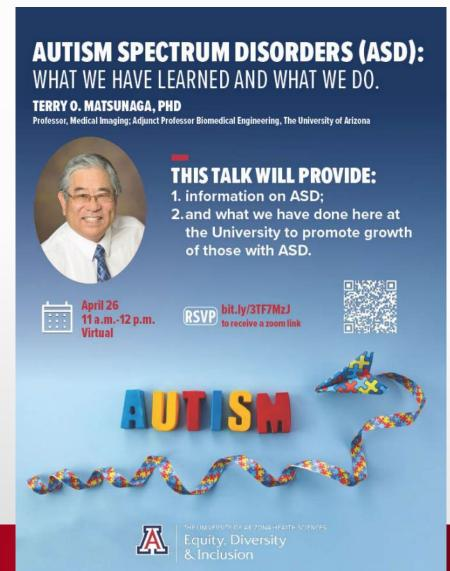


UAHS EQUITY DIVERSITY AND INCLUSION

SPEAKER SERIES

APRIL 26, 2023
VIRTUAL EVENT

- Terry Matsunaga, PharmD, PhD, was invited to speak about Autism Awareness. He presented "Autism Spectrum Disorders: What We Have Learned and What We Do"
- View his presentation <u>here</u>
- Stay tuned for more upcoming events by visiting UAHS Speaker Series Events



ANNUAL MEETING: ARRS 2023

- Resident Symposium: Academic and Private Practice Melissa Rosado De Christenson, MD, FACR, FAAWR
- Award-Winning PPT Exhibits PD and VIR and
 Moderator for Pediatric Imaging Unni Udayasankar, MD
- ► Award-Winning PPT Exhibits NM and AI, J Lee and C Sabottke
- Optimizing Convolutional Neural Network Output Styles for Efficient Chest Radiograph Dictation C Sabottke
- Artificial Intelligence: New Computer Learning for Medical Students, Residents and Radiologists C Sabottke
- Novel Approaches for Learning Radiology Artificial Intelligence for Medical Students, Residents and Radiologists New to Computer Programming C Sabottke
- ▶ Diffusion Abnormalities in the Pediatric Patient with Acute Abdominal Pain A Fazel
- Multiparametric MRI Characterization for Diagnosing Acute Cholecystitis G Duhancioglu
- MR Imaging of Early Parenchymal Complications of Renal Allografts: Added Value of DWI to Dynamic Contrast Enhanced MR and T2W Imaging. Gupta K, Duhancioglu G, Tiwari H



Residents/Fellows presenting at ARRS 2023: Audrey Fazel, Carl Sabottke and Jason Lee – not pictured: Gabriel Duhancioglu and Kanika Gupta





ANNUAL MEETING: AUR 2023

MI faculty, residents and staff participated in AUR 2023 held in Austin, TX, April 25 - 28

Geoffrey Rubin, MD, MBA, FACR

- Advancing Your Health
 Services Research Career:
 A Panel Discussion
- AUR Swimming with the Sharks: A Radiology Research and Education Competition - Moderator

Hina Arif-Tiwari, MD, FSAR

► LEAD Program

Chris Miller, MD

 DR Program Director and Medical Student Education

Janet Black, C-TAGME

APCR Association of Program Coordinators in Radiology

Audrey Fazel - PGY-3

ARRALD Program

Dan Destiche - PGY-5

Chief Resident & Resident Programming



KEYNOTE SPEAKER





Shamar Young, MD, was invited to be a keynote speaker of the 2023 Collaborative Conference co-hosted by the Veterinary Cancer Society (VCS) and Veterinary Society of Surgical Oncology (VSSO).

Dr. Young presented "The Bleeding Edge: Innovation in Interventional Oncology and Future Directions" to lead the Interventional Oncology session.





RESIDENT SPOTLIGHT

Where do you call home? Chicago

What inspired you to become a Radiologist?

I prefer minimally invasive procedures, which are abundant in radiology as opposed to surgery. Combining the knowledge of medicine, procedural skills, and an understanding of anatomy allows better clinical care.

What is on the horizon after graduation?

IR Fellowship at Northwestern University

Share three fun facts about yourself

- 1) I have/am an Irish twin.
- 2) I had to ask two co-residents to pull cactus spines out of my rear after falling on a cactus.
- 3) I have sat on the Game of Thrones Iron throne in Dubrovnik.





RESIDENT SPOTLIGHT x2

Where do you call home? Alaska

What inspired you to become a Radiologist?

Radiologists see the most interesting cases in the hospital. We enjoy the wide variety and the ability to collaborate with physicians across multiple disciplines.

Grace Renshaw, MD

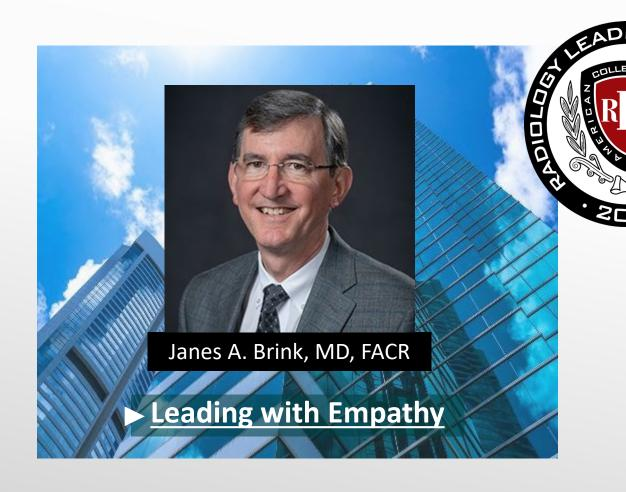
What is on the horizon after graduation?

Tucson has been fun for the last 5 years, (DR Residency + MSK Fellowship-*Grace* and Neuroradiology Fellowship-*Ben*) but we are excited to be heading home to Alaska

Share three fun facts about yourselves

- 1) We went to grade school together.
- 2) We enjoy spending time outdoors with our 9-year-old son.
- 3) During fellowship, one of us walked 812 miles on their desk treadmill.

TAKING THE LEAD PODCAST





Geoffrey Rubin, MD, MBA, FACR Chair and Professor, Medical Imaging





DIVERSITY, EQUITY AND INCLUSION

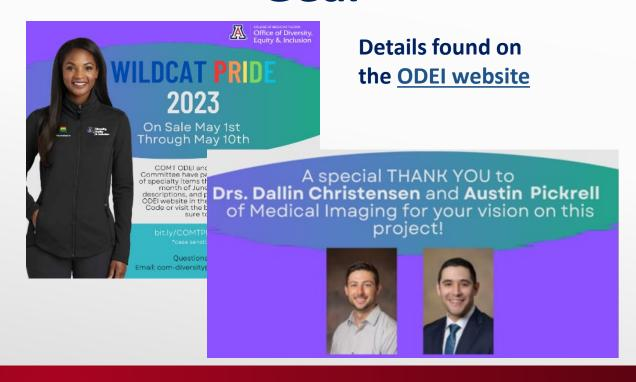
MI DEI Scholarship for Visiting Medical Students

Applications due

May 15, 2023



Order Wildcat Pride Gear



Additional Images



Dr. Geoffrey Rubin and
Dr. Hina Arif-Tiwari
were invited to participate
as Moderators during the
COM-T Research Day Event

Find all recorded sessions here









Additional Images from






Anita Foley, Jennifer Fischahs & Melissa Ruiz helped during **COM-T** Research Day held on March 29th













Additional Images











We want to follow you! <u>UAZMedImaging</u>, <u>UofAZRads</u> or **UofAZRads** [instagram]





UA College of Medicine - Tucson Retweeted your Tweet

Our @ArizonaVIR @UofAZRads & @UAZMedImaging faculty, residents and post-grads are already looking forward to participating again in 2024! pic.twitter.com/H6gRhu7yMi



Our @ArizonaVIR @UofAZRads & @UAZMedImaging faculty, residents and post-grads are already looking forward to participating again in









UArizona Department of Medical Ima... @UAZMedImag... · Apr 26 ··· Thank you @hinatanmay and Dr. Chris Miller for representing @UAZMedImaging Abdominal Imaging at #AUR23. They join Chair @GeoffRubin, two @UofAZRads Residents and our Sr. Program Manager.



